CALIFORNIA COASTAL COMMISSION

45 FREMONT, SUITE 2000 SAN FRANCISCO, CA 94105-2219 VOICE AND TDD (415) 904-5200 FAX (415) 904-5400



F13a

9-19-0386

(MORRO BAY OYSTER COMPANY, LLC)

DECEMBER 13, 2019

EXHIBITS

Table of Contents

- Exhibit 1 Project Area
- Exhibit 2 Existing and Proposed Cultivation Beds
- Exhibit 3 Configuration of Existing and Proposed Elevated Longline Cultivation Beds
- Exhibit 4 California Department of Public Health Map of Approved Shellfish Cultivation Areas
- Exhibit 5 Schematic Diagram of Work Platform

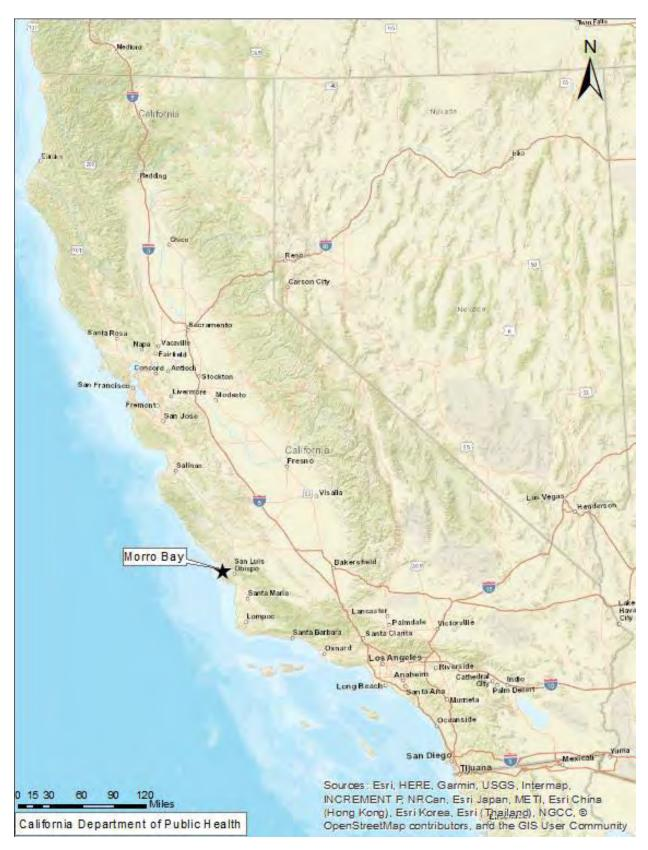


Exhibit 1 – Project Area (page 1 of 3)





Exhibit 1 – Project Area (page 3 of 3)



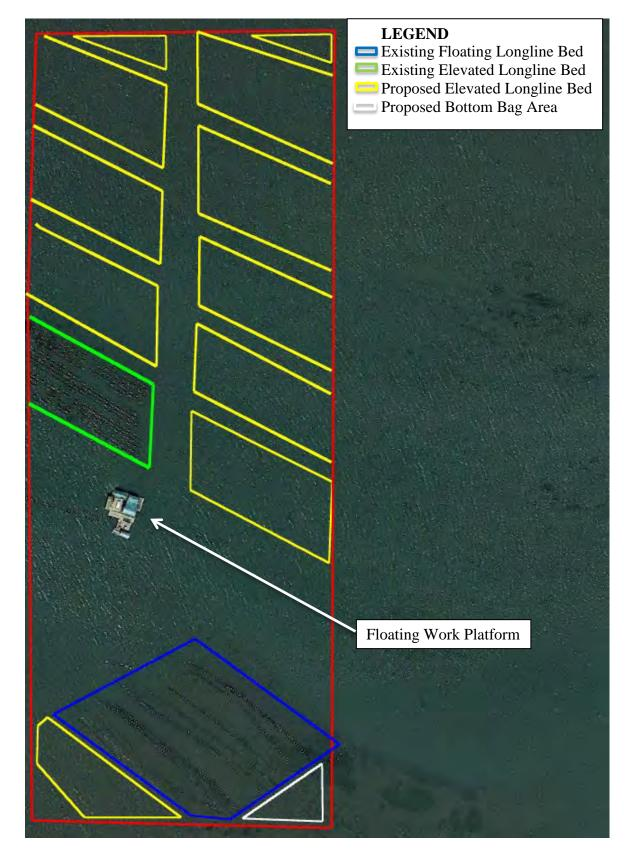


Exhibit 2 – Existing and Proposed Cultivation Beds

Exhibit 3 – Configuration of Existing and Proposed Elevated Longline Cultivation Beds

The following figure shows the approximate spacing and configuration of four elevated longline cultivation beds with 15 210 foot long elevated longlines in each bed. Individual longlines are shown with blue and individual cultivation beds are outlined in yellow.

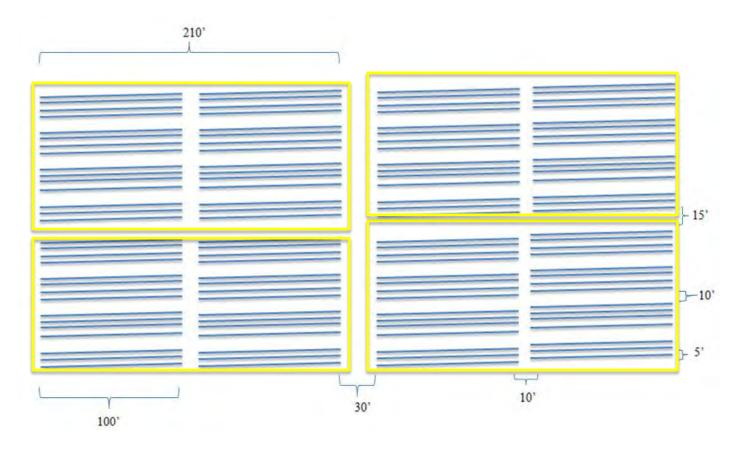


Exhibit 4 – California Department of Public Health Map of Approved Shellfish Cultivation Areas

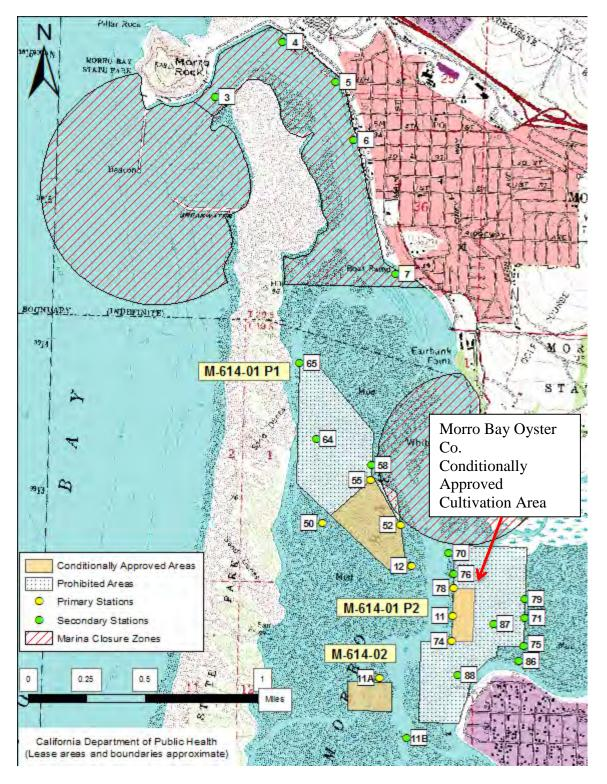
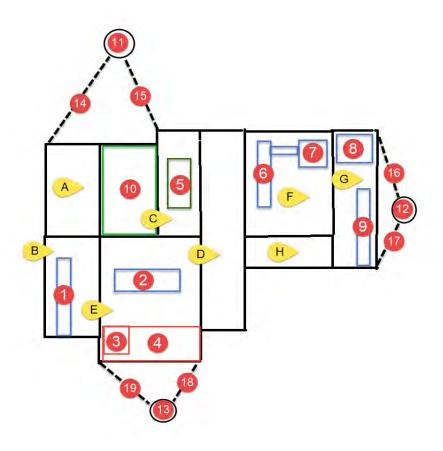


Exhibit 5 – Schematic Diagram of Work Platform



- 1) Hoist Ramp
- 2) Hand Sorting Table
- 3) Restroom / Handwash
- 4) Covered Material Storage
- 5) Repair Table
- 6) Tube Sorter
- 7) Hopper
- 8) Generator/tube storage
- 9) Winch Ramp
- 10) Underwater Holding
- 11-13) Moorings
- 14-19) Mooring Lines
- A) 11ft x 22ft barge
- B) 11ft x 24ft barge
- C) 10ft x 40ft barge
- D) 24ft x 20ft barge
- E) 16ft x 20ft barge
- F) 10ft x 24ft barge
- G) 8ft x 20ft barge
- H) #10 is 10ft x 22ft

*The total square footage of the current work platform is 2,568sqft.